


UHF FM MOBILE TRANSCEIVER DR-430 VHF FM MOBILE TRANSCEIVER DR-130



The DR-1301430 delivers power and performance in a small package that can easily be mounted in most modern cars. High power output and fantastic sensitivity make those distant repeaters seem much closer. User-friendly features with innovative state-of-the-art design make the DR-130/430 the radio of choice for demanding users.

Don't let the low price fool you — This radio is loaded. Some of the outstanding features include:

HIGH POWER

With high output power, this radio doesn't mess around when it comes time to transmit. Reach out and touch someone.

TIME OUT TIMER

Can be programmed in 30-seconds steps, up to 7.5 minutes. This user friendly feature will also give you a 5 seconds warning before shut off. MORE MEMORY CHANNELS The DR-130/430 comes standard with 20 memory channels, and can be upgraded to 100 memory channels with the optional EJ-19U. All memory channels can store independent offsets for odd-split frequencies, and also store CTCSS encode/ decode status.

COMMERCIAL GRADE FEATURES Clone capability: Frequency/tone can be programmed using the ERW-1A/ERW-3 EEPROM WRITER.

12 NEW CTCSS TONES The DR-130/430 comes with the 50 CTCSS tones. The optional EJ-20U makes CTCSS Decode possible, for selective listening.

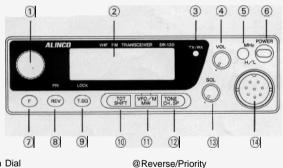
■ FEATURES

- Synthesized 20 **channel** capability with option to add 80 channels totalling 100 channels.
- CTCSS encoder (50 tones) comes standard. Tone decoder available as option.
- Clone capability: Frequency/tone can be programmed using the ERW-1A EEPROM Writer.
- Built-in **Time-Out-Timer** between 30 ~ 450 seconds improves operating efficiency.
- **REV** key to monitor repeater input frequency by touch of a button.
- Choice of display on LCD: Frequency or Channel
- Priority scan
- DTMF microphone comes standard (not applicable in DR-130E/430E).
- Channel step in 5, 10, 12.5, 15, 20, or 25 kHz.
- Power changeable between HI and LOW.
- Frequency offset can be programmed freely from 0 to 15.995 MHz in 5kHz steps. A different repeater offset can be stored in each memory channel.
- Most functions such as repeater offset, shift direction, CTCSS encode/decode can be stored in each memory channel independently.
- CALL channel button for quick QSY to call frequency.
- Large illuminated LCD display.
- Frequency Lock function.
- TX/RX indicator
- Simple layout for. maximum operating efficiency.

OPTIONS

- Additional Memories (80ch) EJ-19U
- CTCSS decoder EJ-20U
- SmarTrunk[™] Logic Board EJ-21U (for commercial models)

FRONT PANEL

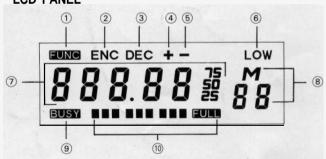


@Main Dial
@LCD Panel
(TV/RX] Indicator
@Volume
Freq. changer in MHz step/ Output power Hi-Lo
@Power switch
@Function/Monitor @Reverse/Priority
③ CTCSS/LOCK|
(⑩ Time-out|Timer/Off-set| shift
(⑨ VFO↔Memory/Memory| Write
(⑨ CALL/Tone| Burst/Channel Step
@ Squelch
@ Microphone connector

Authorized Dealer:

SPECIFICATIONS

General		
Frequency		TX RX
Coverage	DR-130E 144.0 DR-130EZ 144.0 DR-130TE1 136.0 DR-130TE2 150.0 DR-430T 440.0 DR-430E 430.0 DR-430TE1 400.0 DR-430TE2 445.0 DR-430TE3 400.0 DR-430TE3 400.0	100-148.000 Miz 136.000 ~ 174.000[MHz (US] Amateuri Version] 000-146.000 Miz 144.000 - 146.000 MHz (European Amateuri Version)] 000-146.000 Miz 144.000 - 146.000 MHz (European Amateuri Version)] 000-145.000 Miz 136.000 - 155.000 000-145.000 Miz 136.000 - 155.000] 00-155.000 Miz 136.000 - 155.000] 00-155.000 Miz 136.000 - 176.000 00-140.000 Miz 150.000 - 177.000 00-450.000 Miz 140.000 - 147.000 00-450.000 Miz 140.000 - 177.000 00-450.000 Miz 140.000 - 175.000 00-450.000 Miz 140.000 - 147.000 00-450.000 Miz 120.000 - 147.000 00-490.000 Miz 120.000 - 140.000 00-490.000 Miz 120.000 - 140.000
		'Where permitted by local regulations
Tuning Step)	5, 10, 12.5, 15, 20, 25 kHz steps
Memory Channels		20 channels (standard)
		additional 80 channels available as option
Modulation		F3E (FM)
Antenna Im		500 unbalanced
		13.8 ±10% M D.C. Transmitting High: approx. 10.5A Low: approx. 3.5A
Current Drain at 13.8V		Receiving Squelched: does not exceed 800mA
Dimensions		140(W) x40(H) x 155(D) mm
Weight		approx. 0.86kgs
Transmit	ter	
Output Power		High: 50W (Amateur VHF)/35W (UHF and Commer-
		cial VHF) Low: 5W
Modulation System		Variable Reactance Frequency Modulation
Max. Frequency Deviation		±5kHz
Spurioos Emission Microphone		 – 60dB or under below carrier Electret Condenser Microphone
Frequency Offset		$0-\pm 15.995$ MHz freely programmable in each
Trequency Oliser		channel
Receiver		
Receiving System		Double-Conversion Superheterodyne
Intermediate Frequencies		1st 17.2MHz (VHF)/30.85MHz (UHF) 2nd 455kHz
Sensitivity		12dB SINADI – 14dBµ
Selectivity		±l6kHz or under at − 6dB
		± 15kHz or under at - 80dB
Audio Power Output Speaker Impedance		more than 2.5W at 10% Dist. 8Ω
Speaker Im	ipedance	011
IOTE: Specific	ations are subje	ect to change without notice.
LCD P	ANEL	



1 FUNCTION 2 CTCSS ENCODE 3 CTCSS DECODE (option) 6 OFFSET SHIFTI DIRECTION + @ OFFSET SHIFT DIRECTION -@LOW POWER MODE 7 FREQ/CHANNEL DISPLAY MEMORY CHANNEL NO. (WHEN FREQ. IS DISPLAYED AT (7)) "FL" WHEN FREQ. LOCK IS ON. "P" WHEN PRIORITY SCAN IS ON.
 BUSY INDICATOR
 SIGNAL STRENGTH METER

ALINCO ELECTRONICS INC.
Head Office: "TWIN 21" MID Tower Building 23F 1-61, 2-Chome Shiromi JChuo-ku JOsaka No.540 Japan Phone. 06-946-8150 Fax. 06-946-8175 Telex' 63086
U.S.A.: ALINCO ELECTRONICS INC. 438 Amapola Ave ,Unit 130, Torrance, CA 90501, U.S.A. Phone 310-618-8616 Fax 310-618-8759
Germ aAnLHyCO ELECTRONICS GMBH Berner StrasseFrankfurt/M.50, Germ an y Phone' 069.5076064 Fax 069-5076650
Italy: A L I N C O E L E C T R O N I C S S . R . L . Vial Stafforai 35/D, 20090 Opera (Milano), Italy Fax102-57606091
China: ALINCO ELECTRONICS (Beijing Office) Beijing San BeiLu Chaoyang District Beijing China Dong Stan BeiLu Chaoyang District Beijing China Phone 01-501-7561 Fax 01-501-7560